

# **Bullion Weekly Technicals**

**Technical Outlook** 

Tuesday, 24 September 2013

Axel Rudolph +44 207 475 5721 axel.rudolph@commerzbank.com



For important disclosure information please see the end of the document.



### **Technical Outlook**

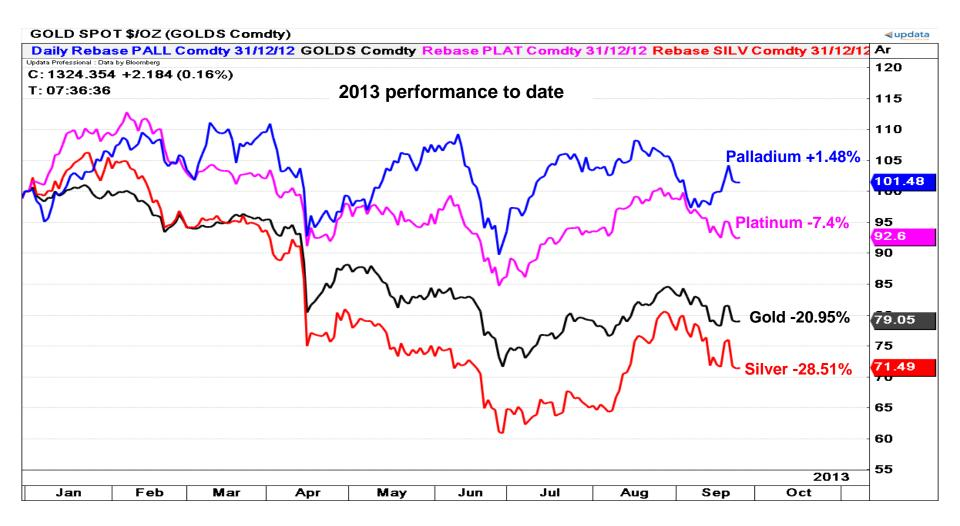
Precious metals are heading lower again and still have their 2013 lows in sight

Market	Short term view (1-3 weeks)
Gold:	The downtrend remains intact despite last week's brief surge higher.
Silver:	The medium term downtrend remains intact; we target the 20 region next and then the 18 area.
Gold/Silver Ratio:	Is expected to rise further still and targets the April high at 61.73.
Palladium:	We will retain our bearish forecast while palladium stays below the 738.00 level.
Platinum:	Remains within its downtrend channel and continues to slide towards the 1370.50 April low.



### Gold, Silver, Palladium and Platinum

Precious metals, except palladium, remain within their medium term downtrends



## **Gold - Daily Chart**

The downtrend remains intact despite last week's brief surge higher

- Last week the gold price suddenly shot up from its low at 1291.59 to the breached three month support line at 1375.37 from where it began to slide again.
- > Since the rejection from that resistance line is emphatic we believe that **the medium term downtrend remains intact.**
- > We will hold onto our bearish forecast while the gold price remains below the 1375 level on a daily closing basis.
- > Last week's low at 1291.59 and the 1272.56 August low therefore remain in focus. Failure at the latter level will confirm that gold has resumed its medium term downtrend.
- In such a scenario the 1200/1100 region will be back in the picture.
- Only an unexpected rise above the 1434.05 August peak would void this forecast and target resistance at 1487.62/1488.17 instead.

Support	Resistance	1-Week View	1-Month View
1291.6&1272.6	1337/1350		
1234.4&1208.1	1375.4&1384.9		

### **Gold Daily Chart**





## **Gold - Weekly Chart**

Still has the 1200/1100 zone in focus

**Gold Weekly Chart** 

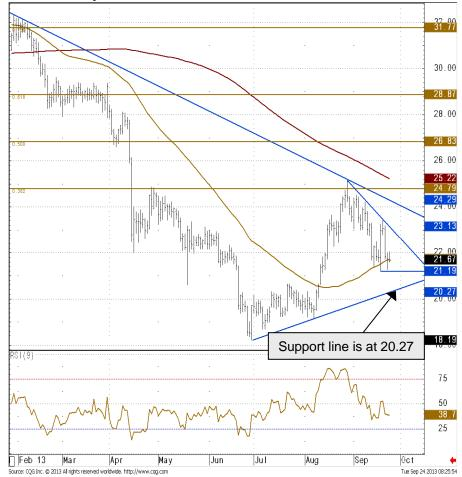


## Silver - Daily Chart

The medium term downtrend remains intact; we target the 20 region next and then the 18 area

- > While silver trades below last week's 23.45 high on a daily closing basis our medium term forecast will stay bearish.
- The precious metal is still expected to head back down to the 2013 support line at 20.27 and the 20.00 region, having so far dropped to 21.19.
- Once last week's low at 21.19 has been slipped through, the May trough at 20.60 and then the three month support line at 20.27 will be in focus. Once the latter has been breached, the June low at 18.19 will be back in the picture.
- In case of an unexpected daily close above last week's high at 23.45 being seen, the 2012-13 resistance line at 24.29 and probably also the August peak at 25.15 will be back in the frame. This is not our preferred scenario, though, and instead we expect to see further drops in the silver price.

Support	Resistance	1-Week View	1-Month View
21.19&20.65/27	22.27/44		•
19.23/13&18.19	23.13&24.29		



### **Silver Daily Chart**



### **Silver - Weekly Chart**

Is sliding towards the 2013 support line at 20.27

#### Silver Weekly Chart



## **Gold/Silver Ratio - Weekly Chart**

Is expected to rise further still and targets the April high at 61.73

- The gold/silver ratio is still rising from its current September low at 57.50 and has so far hit the 61.15 level while targeting the April high at 61.73 and the 55 day moving average at 61.98.
- > Further resistance sits at the 62.68 late June low.
- Minor support is seen around the 60.56 early September high with further support coming in around the 59.28/22 late August and early September highs.
- Only an unexpected drop through the 57.50 current September low would void our short term bullish picture and lead to the 61.8% Fibonacci retracement at 56.82 and the April low at 56.19 being back in play. This is not our preferred scenario, however.

Support	Resistance	1-Week View	1-Month View
60.56&59.78	61.73/98	_	+
59.28/22&58.28	62.68&62.97		

### **Gold/Silver Ratio Daily Chart**



### **Palladium - Daily Chart**

We will retain our bearish forecast while palladium stays below the 738.00 level

- > Last week palladium briefly shot up to 738.00 before heading lower again.
- While it stays below last week's high at 738.00 we will maintain our medium term bearish forecast and expect the three month support line at 693.40 to be reached.
- Once slipped through, the 61.8% Fibonacci retracement of the June-to-August advance at 682.75 and the current September low at 681.99 will be back in the picture. Failure there will push the 2008-13 uptrend line at 655.35 back to the fore.
- By the end of this year or the beginning of next year the April and June lows at 647.50 and 629.75 should be fallen through with the psychological 600.00 mark then being back in focus.
- In case of an unexpected daily close above 738.00, the June and July highs at 755.20/772.11 would be eyed.

Support	Resistance	1-Week View	1-Month View
699.12/693.40	724.78/738.00		
681.99&668.55	748.50&755.20		X



#### **Palladium Daily Chart**



### **Palladium - Weekly Chart**

Still tries to stabilise around the 55 day moving average at 705.61 but continues to look toppish **Palladium Weekly Chart** 



### **Platinum - Daily Chart**

Remains within its downtrend channel and continues to slide towards the 1370.50 April low

- > Last week platinum slid to 1407.00, before briefly shooting back up to 1486.50, only to then decline again.
- > While the precious metal remains below last week's 1486.50 high, our bearish forecast will be maintained.
- The 1411.50/1392.00 support area should thus soon be retested. It consists of the late July lows, the 61.8% Fibonacci retracement of the June-to-August high and the early July high as well as the current September low.
- Once this support area has given way the 1370.50 April low will be in sight.
- A deeper decline back towards the 1300 region will be confirmed by a slide to below the current September low at 1407.00.

Support	Resistance	1-Week View	1-Month View
1411.5/1392.0	1457/1486.50		
1382.70/1370.5	1505.7&1523.3		



### **Platinum Daily Chart**



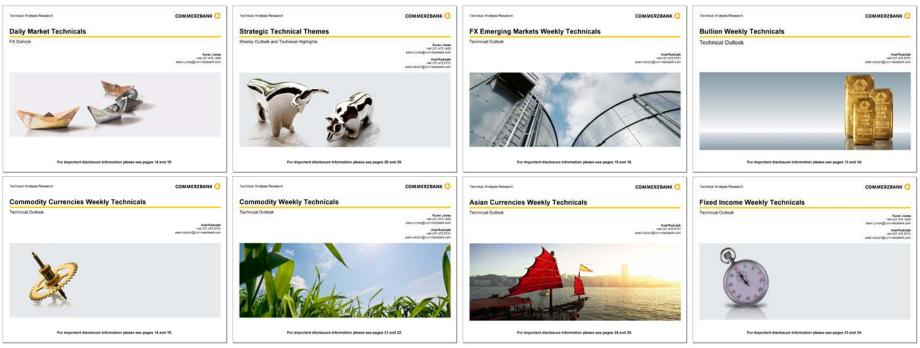
### **Platinum - Weekly Chart**

Is still expected to drop towards the 1382.70/1370.50 major support zone

#### **Platinum Weekly Chart**







### Other technical analysis reports we publish are:

- Monday: Daily Market Technicals (FX), Strategic Technical Themes, FX Emerging Markets Technicals;
- Tuesday: Daily Market Technicals (FX);
- Wednesday: Daily Market Technicals (FX), Commodity Weekly, Commodity Currencies Weekly Technicals;
- Thursday: Daily Market Technicals (FX), Asian Currencies Weekly Technicals, FX Strategy;
- Friday: Daily Market Technicals (FX), Fixed Income Weekly Technicals.



### Disclaimer

This document has been created and published by the Corporates & Markets division of Commerzbank AG, Frankfurt/Main or Commerzbank's branch offices mentioned in the document. Commerzbank Corporates & Markets is the investment banking division of Commerzbank, integrating research, debt, equities, interest rates and foreign exchange. The author(s) of this report, certify that (a) the views expressed in this report accurately reflect their personal views; and (b) no part of their compensation was, is, or will be directly or indirectly related to the specific recommendation(s) or views expressed by them contained in this document. The analyst(s) named on this report are not registered / qualified as research analysts with FINRA and are not subject to NASD Rule 2711.

#### Disclaimer

This document is for information purposes only and does not take account of the specific circumstances of any recipient. The information contained herein does not constitute the provision of investment advice. It is not intended to be and should not be construed as a recommendation, offer or solicitation to acquire, or dispose of, any of the financial instruments mentioned in this document and will not form the basis or a part of any contract or commitment whatsoever.

The information in this document is based on data obtained from sources believed by Commerzbank to be reliable and in good faith, but no representations, guarantees or warranties are made by Commerzbank with regard to accuracy, completeness or suitability of the data. The opinions and estimates contained herein reflect the current judgement of the author(s) on the data of this document and are subject to change without notice. The opinions do not necessarily correspond to the opinions of Commerzbank. Commerzbank does not have an obligation to update, modify or amend this document or to otherwise notify a reader thereof in the event that any matter stated herein, or any opinion, projection, forecast or estimate set forth herein, changes or subsequently becomes inaccurate.

The past performance of financial instruments is not indicative of future results. No assurance can be given that any opinion described herein would yield favourable investment results. Any forecasts discussed in this document may not be achieved due to multiple risk factors including without limitation market volatility, sector volatility, corporate actions, the unavailability of complete and accurate information and/or the subsequent transpiration that underlying assumptions made by Commerzbank or by other sources relied upon in the document were inapposite.

Neither Commerzbank nor any of its respective directors, officers or employees accepts any responsibility or liability whatsoever for any expense, loss or damages arising out of or in any way connected with the use of all or any part of this document.

Commerzbank may provide hyperlinks to websites of entities mentioned in this document, however the inclusion of a link does not imply that Commerzbank endorses, recommends or approves any material on the linked page or accessible from it. Commerzbank does not accept responsibility whatsoever for any such material, nor for any consequences of its use.

This document is for the use of the addressees only and may not be reproduced, redistributed or passed on to any other person or published, in whole or in part, for any purpose, without the prior, written consent of Commerzbank. The manner of distributing this document may be restricted by law or regulation in certain countries, including the United States. Persons into whose possession this document may come are required to inform themselves about and to observe such restrictions. By accepting this document, a recipient hereof agrees to be bound by the foregoing limitations



### **Disclaimer (contd.)**

#### Additional notes to readers in the following countries:

Germany: Commerzbank AG is registered in the Commercial Register at Amtsgericht Frankfurt under the number HRB 32000. Commerzbank AG is supervised by the German regulator Bundesanstalt für Finanzdienstleistungsaufsicht (BaFin), Marie-Curie-Strasse 24-28, 60439 Frankfurt am Main, Germany.

United Kingdom: This document has been issued or approved for issue in the United Kingdom by Commerzbank AG London Branch. Commerzbank AG, London Branch is authorised by Bundesanstalt für Finanzdienstleistungsaufsicht (BaFin) and subject to limited regulation by the Financial Conduct Authority and Prudential Regulation Authority. Details on the extent of our regulation by the Financial Conduct Authority and Prudential Regulation Authority. Details on the extent of our regulation by the Financial Conduct Authority and Prudential Regulation Authority are available from us on request. This document is directed exclusively to eligible counterparties and professional clients. It is not directed to retail clients. No persons other than an eligible counterparty or a professional client should read or rely on any information in this document. Commerzbank AG, London Branch does not deal for or advise or otherwise offer any investment services to retail clients.

United States: This document has been approved for distribution in the US under applicable US law by Commerz Markets LLC ("Commerz Markets"), a wholly owned subsidiary of Commerzbank AG and a US registered broker-dealer. Any securities transaction by US persons must be effected with Commerz Markets. Under applicable US law; information regarding clients of Commerz Markets may be distributed to other companies within the Commerzbank group. This report is intended for distribution in the United States solely to "institutional investors" and "major U.S. institutional investors," as defined in Rule 15a-6 under the Securities Exchange Act of 1934. Commerz Markets is a member of FINRA and SIPC.

**Canada:** The information contained herein is not, and under no circumstances is to be construed as, a prospectus, an advertisement, a public offering, an offer to sell securities described herein, in Canada or any province or territory thereof. Any offer or sale of the securities described herein in Canada will be made only under an exemption from the requirements to file a prospectus with the relevant Canadian securities regulators and only by a dealer properly registered under applicable securities laws or, alternatively, pursuant to an exemption from the dealer registration requirement in the relevant province or territory of Canada in which such offer or sale is made. Under no circumstances is the information contained herein to be construed as investment advice in any province or territory of Canada and is not tailored to the needs of the recipient. In Canada, the information contained herein is intended solely for distribution to Permitted Clients (as such term is defined in National Instrument 31-103) with whom Commerz Markets LLC deals pursuant to the international dealer exemption. To the extent that the information contained herein references securities of an issuer incorporated, formed or created under the laws of Canada or a province or territory of Canada, any trades in such securities may not be conducted through Commerz Markets LLC. No securities commission or similar regulatory authority in Canada has reviewed or in any way passed upon these materials, the information contained herein or the meetits of the securities described herein and any representation to the contrary is an offence.

European Economic Area: Where this document has been produced by a legal entity outside of the EEA, the document has been re-issued by Commerzbank AG, London Branch for distribution into the EEA.

Singapore: This document is furnished in Singapore by Commerzbank AG, Singapore branch. It may only be received in Singapore by an institutional investor as defined in section 4A of the Securities and Futures Act, Chapter 289 of Singapore ("SFA") pursuant to section 274 of the SFA.

Hong Kong: This document is furnished in Hong Kong by Commerzbank AG, Hong Kong Branch, and may only be received in Hong Kong by 'professional investors' within the meaning of Schedule 1 of the Securities and Futures Ordinance (Cap.571) of Hong Kong and any rules made there under.

Japan: Commerzbank AG, Tokyo Branch is responsible for the distribution of Research in Japan. Commerzbank AG, Tokyo Branch is regulated by the Japanese Financial Services Agency (FSA).

Australia: Commerzbank AG does not hold an Australian financial services licence. This document is being distributed in Australia to wholesale customers pursuant to an Australian financial services licence exemption for Commerzbank AG under Class Order 04/1313. Commerzbank AG is regulated by Bundesanstalt für Finanzdienstleistungsaufsicht (BaFin) under the laws of Germany which differ from Australian laws.

© Commerzbank AG 2013. All rights reserved. Version 9.14

Commerzbank Corporates & Markets					
	Frankfurt	London	New York	Singapore Branch	Hong Kong Branch
	Commerzbank AG	Commerzbank AG London Branch	Commerz Markets LLC	Commerzbank AG	Commerzbank AG
	DLZ - Gebäude 2, Händlerhaus	PO BOX 52715	2 World Financial Center,	71 Robinson Road, #12-01	29/F, Two IFC 8
	Mainzer Landstraße 153	30 Gresham Street	31st floor	Singapore 068895	Finance Street Central
	60327 Frankfurt	London, EC2P 2XY	New York,		Hong Kong
			NY 10020-1050		
	Tel: + 49 69 136 21200	Tel: + 44 207 623 8000	Tel: + 1 212 703 4000	Tel: +65 631 10000	Tel: +852 3988 0988





Karen Jones Head of FICC Technical Analysis

Tel. +44 207 475 1425 Mail karen.jones@commerzbank.com Axel Rudolph Senior Technical Analyst

Tel. +44 207 475 5721 Mail axel.rudolph@commerzbank.com Zentrale Kaiserplatz Frankfurt am Main www.commerzbank.de

Postfachanschrift 60261 Frankfurt am Main Tel. +49 (0)69 / 136-20 Mail info@commerzbank.com